
RP670A & B Pneumatic Switching Relays



General

The RP670A and B Switching Relays are two-position pneumatic relays with either single-pole (RP670A) or double-pole (RP670B), double-throw switching action. They are designed for use in pneumatic heating and cooling control systems where a valve or damper operator must be switched from one circuit to another. Switchover pilot pressure must be two-position, not modulated.

Features

- Available with either single-pole, double-throw (spdt) or double-pole, double-throw (dpdt) switching action
- Second switch on dpdt (RP670B) models molded in black for identification
- Air connections for 5/32-in. (4-mm) O.D. plastic tubing
- Molded plastic construction with neoprene diaphragms, stainless steel lever, and music wire spring
- In-line mounting, or wall or panel mounting with provided metal spring clip

Description

RP670A and B Switching Relays are two-position pneumatic relays with either single-pole (RP670A) or double-pole (RP670B), double-throw switching action.

Specifications

Models:

RP670A: Spdt switching Relay; switching action occurs between:

- ☐ 3 and 7 psi (20 and 50 kPa)
- ☐ 13 and 17 psi (90 and 120 kPa)
- □ 18 and 22 psi (124 and 152 kPa)
- □ 20 and 25 psi (140 and 175 kPa)

RP670B: Dpdt Switching Relay; switching action occurs between:

- ☐ 3 and 7 psi (20 and 50 kPa)
- ☐ 13 and 17 psi (90 and 120 kPa)
- ☐ 18 and 22 psi (124 and 152 kPa)
- □ 20 and 25 psi (140 and 175 kPa)

Operating Pressure:

0 to 25 psi (0 to 150 kPa)

Air Handling Capacity:

0.039 scfm (18 ml/s) and 1 psi (7 kPa) pressure drop across

Air Connections:

For 5/32-in. (4-mm) O.D. plastic tubing

Materials of Construction:

Molded plastic with neoprene diaphragms Stainless steel lever Music wire spring

Mounting:

In line, or wall or panel with metal spring clip (optional)

Switchover Pilot Pressure:

Two-position

Maximum Safe Pressure:

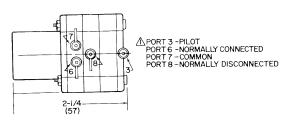
30 psi (207 kPa)

Ambient Operating Limits:

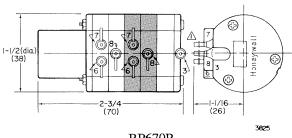
Temperature: 32 to 125F (0 to 52C)

Humidity: 5 to 95% rh

Dimensions In Inches (Millimeters)



RP670A



RP670B

By using this Honeywell literature, you agree that Honeywell will have no liability for any damages arising out of your use or modification to, the literature. You will defend and indemnify Honeywell, its affiliates and subsidiaries, from and against any liability, cost, or damages, including attorneys' fees, arising out of, or resulting from, any modification to the literature by you.

Honeywell

Home and Building Control

Home and Building Control

Helping You Control Your World

Honeywell Inc.

Honeywell Limited-Honeywell Limitée

Honeywell Plaza P.O. Box 524

740 Ellesmere Road Scarborough, Ontario

Minneapolis, MN 55408-0524

M1P 2V9

77-9851 MLF TAB: II. C. 5. Rev. 6-93