

Residential SuperVent™

PV SERIES AIR ELIMINATOR, 3/4" - 2" PIPE SIZE

SUBMITTAL SHEET

APPLICATION

The Honeywell SuperVent automatically eliminates air and micro-bubbles from hydronic heating and cooling systems without bleeding. The SuperVent guarantees fast start-up with automatic venting, helps prevent corrosion of system components, and improves system efficiency. Additionally, the Honeywell SuperVent microbubble concentrator has three times the impact area of other products.

SPECIFICATIONS

Application: Residential or Commercial closed loop hydronic heating or chilled water systems.

Working Pressure: 125 psi maximum Operating Temperature: 0° F (-17.7° C),

239° F (115° C) maximum

System Shutoff: Brass cap for system shutoff.

System can be air tested.

Flow: Bi-directional

Bottom Connection: 1/2" (12.7mm) NPT connection for field service (cleaning) and Expansion Tank mounting.

NOTE: PVU Universal models bottom connections are the same as inlet and outlet for vertical riser application.

Patent Information: U.S. Patent no. 5,490,874

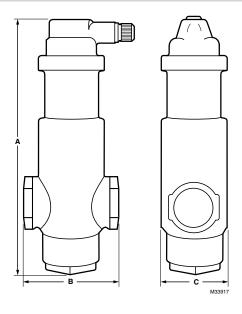
Warranty: 1 year limited warranty

Made in U.S.A.

Materials

Body	Bronze
Concentrator	Stainless Steel
Float	TPX® Polymethylpentene (PMP)
O-Rings	EPDM Rubber

Job Name	
Engineer	
Mechanical Contractor	
Contractor's P.O. No.	
Representative	
Notes	



Dimensions

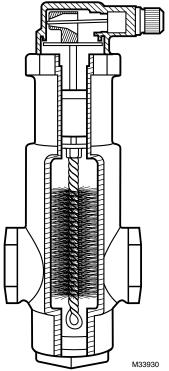
Model	Din a Cina	Туре	Dimensions in. / (mm)			O
Number Pipe Siz	Pipe Size		Α	В	С	Cv
PV 075	34" (19.05)	NPT	7.4" (188)	2.7" (68)	1.9" (48)	13
PV 100	1" (25.4)	NPT	8.1" (206)	3.2" (81)	2.1" (53)	22
PV 125	1 ¼" (31.75)	NPT	8.4" (213)	3.7" (94)	2.5" (63)	38
PV 150	1½" (38.1)	NPT	9.7" (246)	4.3" (109)	3.1" (79)	53
PV 200	2" (50.8)	NPT	10.7" (272)	2.5" (63)	4" (101)	95
PV 075S	34" (19.05)	Sweat	7.4" (188)	2.7" (68)	1.9" (48)	13
PV 100S	1" (25.4)	Sweat	8.1" (206)	3.2" (81)	2.1" (53)	22
PV 125S	1 ¼" (31.7)	Sweat	8.4" (213)	4.4" (112)	2.5" (63)	38
PV 150S	1 ½" (38.1)	Sweat	9.7" (246)	5.4" (137)	3.1" (79)	53
PV 200S	2" (50.8)	Sweat	10.7" (272)	7" (178)	4" (102)	95
PVU 075	34" (19.05)	NPT	7.8" (198)	2.7" (68)	1.9" (48)	3.6
PVU 100	1" (25.4)	NPT	8.4" (213)	3.2" (81)	2.1" (53)	6.2
PVU 125	1 ¼" (31.75)	NPT	8.9" (226)	3.7" (94)	2.5" (63)	10.5
PVU 150	1½" (38.1)	NPT	10" (254)	4.3" (109)	3.1" (79)	14.3

Model(s)			
	Qty Qty	Notes	
	Qty	Notes	
Approval			
Service			
Tag No.			



SUPERVENT CONCENTRATOR

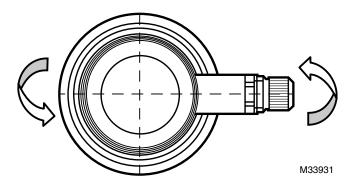
The Stainless Steel Concentrator is a patented and a more efficient way to eliminate air (US Patent No. 5,490,874). The Stainless Steel Concentrator is removable for easy cleaning.



For more information on cleaning refer to form 62-3069.

AIR VENT

The PV Series SuperVents come with an adjustable collar ring that allows the air vent to be turned a full 360 degrees, giving the SuperVent much more flexibility for installation than the traditional air vent.



INSTALLATION

- Locate where you would normally locate air purger or air scoops
- · Must be installed in a horizontal line
- · Straight pipe runs up or downstream not required.
- · Bi-directional.
- During normal operation, back off brass cap one turn.
- Tighten vent cap only when checking out system for leaks.

ADDITIONAL SPECIFICATIONS

- High Temperature Thermoplastic Float controls venting rate under continuous operation.
- Encapsulated O-Ring for leakproof cap seal.
- Debris baffle to control dirt fouling and prevent failure.
- Brass Bottom Plug for expansion tank mounting, ease of installation and maintenance.
- No-ClogVent for peace of mind, no leaking or callbacks.

SuperVent Models

Connection Type	Model Number	Size in. / (mm)	Max. Diameter In. / (mm)	Lbs. (Kg)
	PV 075	³ / ₄ " (19.05) Bottom Inlet	1 13/16 (46)	2 (0.91)
	PV 100	1" (25.4) Bottom Inlet	2 3/32 (53)	2.75 (1.24)
	PV 125	1 ¼" (31.75) Bottom Inlet	2 1/2 (64)	3.5 (10.66)
	PV 150	1 ½" (38.1) Bottom Inlet	3 3/32 (79)	5 (2.27)
Female NPT	PV 200	2" (50.8) Bottom Inlet	4 (102)	8 (3.63)
	PVU 075	³ / ₄ " (19.05) Bottom Inlet	1 13/16 (46)	2.1 (0.95)
	PVU 100	1" (25.4) Bottom Inlet	2 3/32 (53)	2.8 (1.27)
	PVU 125	1 ¼" (31.75) Bottom Inlet	2 1/2 (64)	3.6 (1.63)
	PVU 150	1 ½" (38.1) Bottom Inlet	3 3/32 (79)	5.2 (2.36)
	PV 075S	³ / ₄ " (19.05) Bottom Inlet	1 13/16 (46)	2 (0.91)
Sweat	PV 100S	1" (25.4) Bottom Inlet	2 3/32 (53)	2.75 (1.24)
	PV 125S	1 ¼" (31.7) Bottom Inlet	2 1/2 (64)	3.5 (1.59)
	PV 150S	1 ½" (38.1) Bottom Inlet	3 7/64 (79)	5 (2.27)
	PV 200S	2" (50.8) Bottom Inlet	4 1/64 (102)	8 (3.63)

