Airstream Insertion Thermostat

SPECIFICATION DATA



FEATURES

- Direct-acting, one-pipe, bleed-type controller
- Invar rod and seamless brass tube insertion type sensing element provides direct-acting, proportional control for valves and damper actuators in the system
- Gage tee and tank valve facilitate checking line pressures.

GENERAL

The LP907A Airstream Insertion Thermostat is most commonly used as a discharge controller in unit ventilator applications.

Other applications include a limit device when used with other controllers and as a proportioning type controller for pneumatic valves and dampers in fan room applications. When used as limit controllers, they provide a "submaster action" caused by overcontrol during light load conditions.



Copyright © 1996 Honeywell Inc. • All Rights Reserved

SPECIFICATIONS

Model:

LP907A: Direct acting

Thermostat Setpoint Scales:

40 to 140F (5 to 60C) [40 to 90F front, 90 to 140F back (5 to 32 front, 32 to 60 back)]

Throttling Range:

Adjustable internally from 10 to 70F (6 to 39K). Factory set at 25F (14K). Duct mounted version — LP907A — internally adjustable from 5 to 35F (3 to 19K); factory set at 15F (8K)

Maximum Safe Air Pressure:

20 psig (138 kPa)

Temperature Limits

From 20 to 250F (-7C min. to +120C max.)

Restriction:

External 0.007 in. (0.2 mm) fixed restriction (order separately).

Adjustment Means:

Dial under cover

Type of Element:

18-3/4 in. (4375 mm) long x 11/32 in. (9 mm) diameter invar rod and seamless brass tube.

Air Connections:

Push-on barb fro 1/4 in. (6 mm) poly tubing

Mounting:

Insertion mounting with locknut on boss of insertion shank

Finish:

Gray

Accessories Available:

CCT 2085 gage adapter

14002913-002 External 0.007 in. (.2 mm) restriction

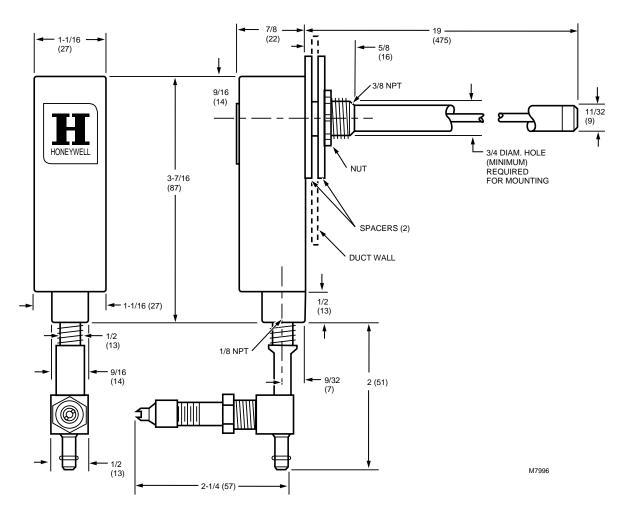


Fig. 1. Dimensions of LP907A in inches (millimeters).

77-9231 2

OPERATION

Due to its bleed-type construction and wide throttling range, the LP907 provides submaster-type operation in a normal unit ventilator system.

Whenever discharge air temperatures are within the throttling range of the LP907, branch-line pressure changes from the room thermostat reset the control point of the LP907. By this, the LP907 directly controls airstream temperature except during morning warm-up and heavy load conditions.

In Fig. 3, the RP670 switching relay is directly connected to the main. The action of this relay "locks-out" the LP907 during the summer (cooling) cycle, whenever the main pressure is 14 psig (95 kPa) or less (normal 13 to 18 lbs {90 to 125 kPa]). This allows 1 lb main line variation.

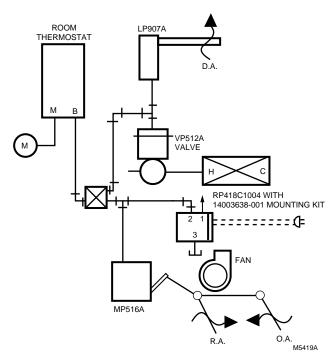


Fig. 2. Typical operation.

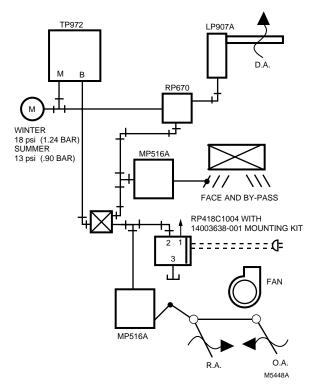


Fig. 3. Typical operation of LP907 in heating-cooling application (unit ventilator).

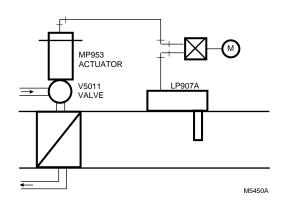


Fig. 4. Typical operation of duct mounted LP907.

77-9231

3

By using this Honeywell literature, you agree that Honeywell will have no liability for any damages arising out of your use or modification to, the literature. You will defend and indemnify Honeywell, its affiliates and subsidiaries, from and against any liability, cost, or damages, including attorneys' fees, arising out of, or resulting from, any modification to the literature by you.

Home and Building Control

Honeywell Inc. Honeywell Plaza P.O. Box 524 Minneapolis MN 55408-0524

Honeywell Latin American Division

Miami Lakes Headquarters 14505 Commerce Way Suite 500 Miami Lakes FL 33016 **Home and Building Control**

Honeywell Limited-Honeywell Limitée 155 Gordon Baker Road North York, Ontario M2H 2C9

Honeywell Europe S.A. 3 Avenue du Bourget B-1140 Brussels Belgium Honeywell Asia Pacific Inc.

Room 3213-3225 Sun Hung Kai Centre No. 30 Harbour Road Wanchai Hong Kong

Honeywell

