K2WTTM

Residential

- Condensing
- High Efficiency
- Direct Vent
- Gas-Fired
- Water Boiler







As an ENERGY STAR® Partner, U.S. Boiler Company has determined that the K2WT™ Series meets the ENERGY STAR® guidelines for energy efficiency established by the United States Environmental Protection Agency (EPA).



TO THE INSTALLER:

Affix these instructions adjacent to boiler.

TO THE CONSUMER:

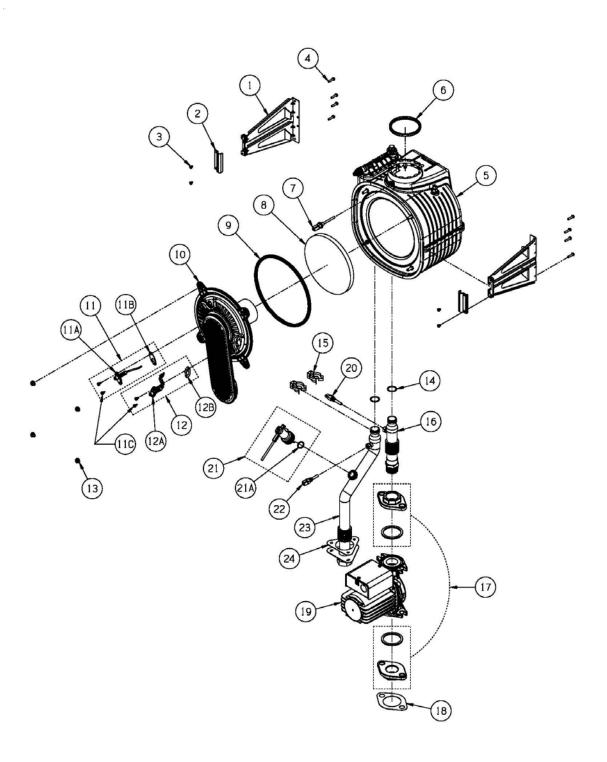
Retain these instructions for future reference.

WARNING: Improper installation, adjustment, alteration, service or maintenance can cause property damage, injury, or loss of life. For assistance or additional information, consult a qualified installer, service agency or the gas supplier. This boiler requires a special venting system. Read these instructions carefully before installing.

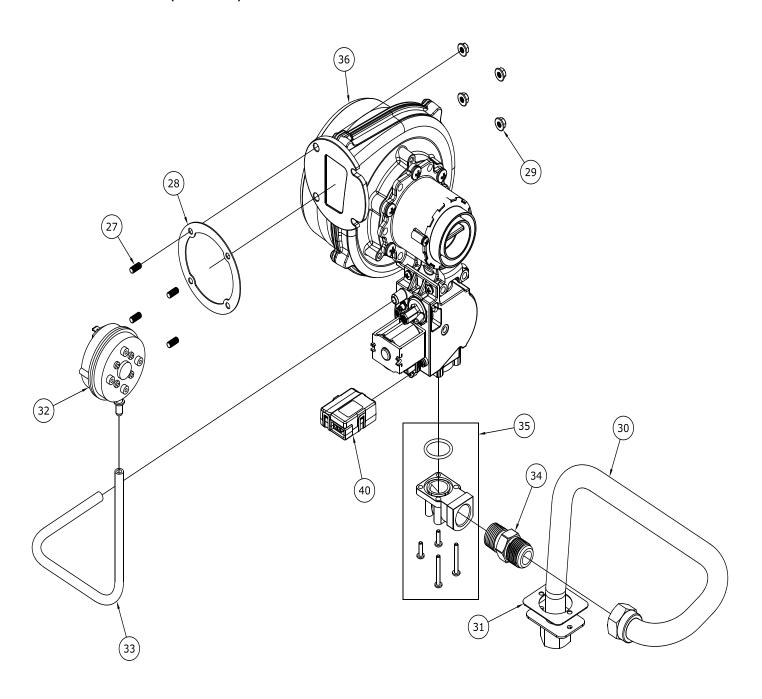
107672-03 - 5/18 Price - \$5.00

XV. Service Parts

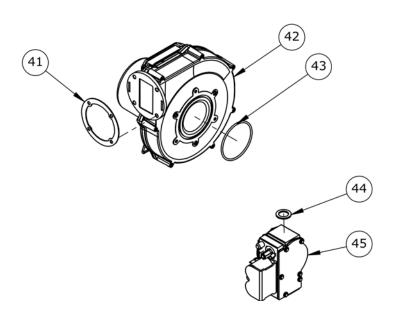
All K2WT™ Series Service Parts may be obtained through your local U.S. Boiler Wholesale distributor. Should you require assistance in locating a U.S. Boiler distributor in your area, or have questions regarding the availability of U.S. Boiler products or service parts, please contact U.S. Boiler Customer Service at (717) 481-8400 or Fax (717) 481-8408.

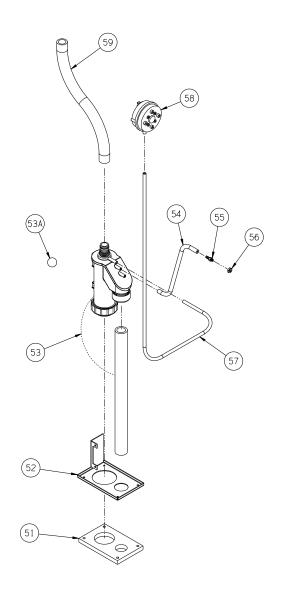


Key No.	Description	Part Number							
Rey No.	Description	080	100	120	150	180B	180M		
1	Fixing Clamp Bracket								
2	Holding Clamp								
3	M4 x 7 Fixing Clamp Screw	Co	ontact U.S. Bo	oiler Company	; Provide boi	ler serial num	nber		
4	10 -32 x 1/2" Thread Cutting Screw								
5	Bare Heat Exchanger								
6	Flue Outlet Gasket			1058	82-01	-			
7	Flue Temperature Sensor			1058	83-01				
8	Rear Target Wall Insulation			1056	51-01				
9	Cold Burner Door Black Outer Gasket			1060	30-01				
10	Cold Burner Door Assembly	108300-01	108301-01	108302-01	1083	303-01	105878-01		
11A, 11B, 11C	Flame Rod (includes flame rod, gasket and hardware)	105880-01							
12A, 12B, 12C	Ignition Electrode (includes electrode, gasket and hardware)	105881-02							
13	M6 Serrated Flange Hex Burner Door Nut			Obtain	locally				
14, 15	O-Ring Repair Kit [includes (2) 22 mm x 2 mm O-rings and (2) connection clips]			1058	88-02				
16, 17, 18	Repair Return Piping Assembly (includes return piping assembly, 1" circulator flange and circulator flange gasket)	105889-01							
19	Boiler Circulator	Obtain locally							
20	Return Temperature Sensor			1059	10-01				
21	Flow Switch (includes flow switch with O-ring)	105892-01							
22	Repair Supply Temperature Sensor	105911-01							
23, 24	Repair Supply Piping Assembly (includes supply piping assembly and supply piping gasket and fasteners)	105890-01 105891-01							

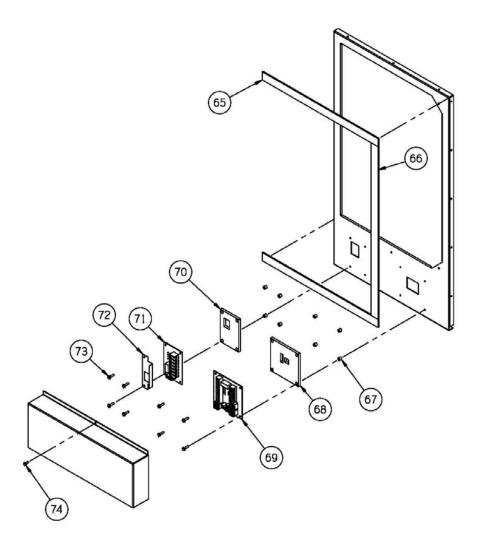


Kan Na	Description						
Key No.	Description	080	100	120	150	180B	180M
27, 28, 29, 36	Gas Train Assembly, Natural Gas	107869-01		10786	107866-01		N/A
27, 28, 29, 36	Gas Train Assembly, LP Gas	107868-01		10787	0-01	107871-01	N/A
Not Shown	LP Gas Conversion Kit	107873-01		107874-01		107875-01	108101-01
27, 28, 29	Blower Outlet Gasket			106	029-01		
30, 31, 34	CSST Gas Line Assembly (includes gas line assembly and gasket	106032-01					
32	Air Proving Pressure Switch			107	'862-01		
33	Silicone Tubing			105	855-01		
35	Gas Valve Flange			105	831-01		
40	Rectifier Module			105829-0 ⁻²	<u> </u>		105830-01
44, 45	Gas Valve Kit	N/A 108541-0					
41, 42, 43, 44	Blower Kit	N/A 108540					108540-01
Not Shown	1/2" NPT 90° Street Elbow	N/A			Obtain Loca	lly	
Not Shown	Intake Side Noise Attenuator	1084	55-01	108456-01	108	3455-01	N/A

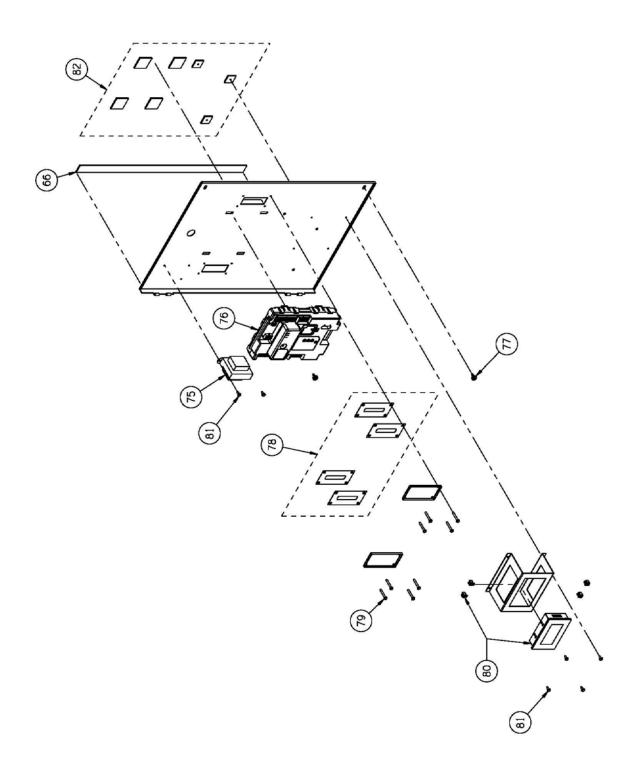




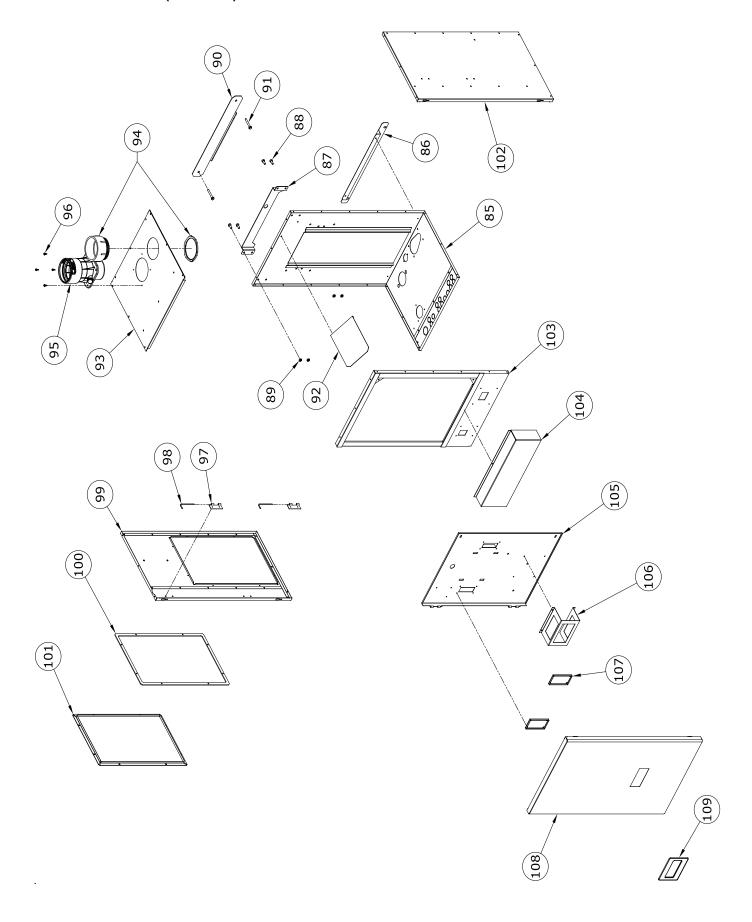
Key No.	Description	Part Number						
Rey No.		080	100	120	150	180		
51, 52, 53	Condensate Trap (includes gasket, bracket and trap ball)	105851-01						
54, 55, 56, 57, 59	Silicone Tubing (includes 3/16" and 3/4" tubing, spring clamp, and vent fitting)	105855-01						
58	Sump Pressure Switch	107878-01						



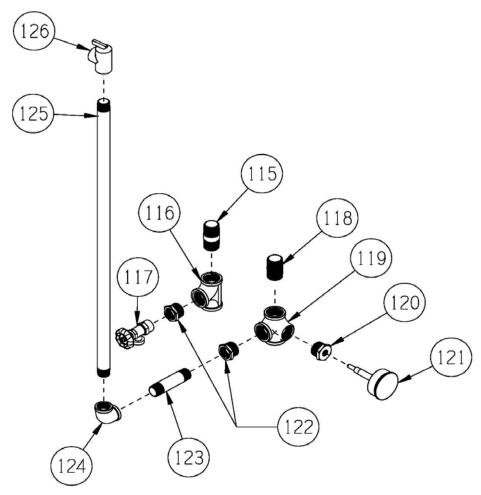
Kov No	Description	Part Number							
Key No.	Description	080	100	120	150	180			
67, 68, 69, 73	Low Voltage Printed Circuit Board (PCB) (includes Low Voltage PCB and hardware)	105853-01							
67, 70, 71, 72, 73	High Voltage Printed Circuit Board (PCB) (includes Line Voltage PCB, insulator, gasket and hardware)	105852-01							
74	8-18 x 1/2" Screw	Obtain locally							
not shown	HV & LV Fuse	105856-01							



Key	Description	Part Number (Qty)						
No.	No.		100	120	150	180		
75	Transformer	106034-01						
76	Sage 2.3 Boiler Control	107877-01						
77, 78, 82,97	Control Door Parts	107872-01						
79	8-18 x 1/2" Self Tapping Screw	Obtain locally						
80	Programmable Display GT02L	107864-03						
81	8-18 x 1/2" Self Tapping Screw	Obtain locally						



Kov No	Description	Part Number						
Key No.	Description	080	100	120	150	180		
86, 90	Wall Mounting Brackets			102989-01				
91	5/16 x 2" Lag Screw			Obtain locally	,			
93, 99, 100, 101, 102	Jacket Set, Painted Panels	107902-01 10790						
94	3" PVC Intake Coupling with Locknut			105848-01				
95	Vent Connector (includes connector, gasket, and hardware)	107034-01						
96	8-18 x 1/2" Screw	Obtain locally						
98	1/8" x 1" x 3" Hinge Pin			Obtain locally	,			
103, 105	Jacket Set, Unpainted Panels	107904-01 includes 105093-01 and 104680-01						
108	Front Cover / " K2" Decal (includes front panel, logo plate and "K2" decal	108761-01						
Not shown	5/16 Flat Washer	Obtain locally						



Key	Description			Part Number				
No.	Description	080	100	120	150	180		
115	1"NPT X 2-1/2" Nipple			Obtain locally				
116	1" NPT Tee			Obtain locally				
117	3/4" NPT Boiler Drain Valve			Obtain locally				
118	1"NPT x 2" Nipple	Obtain locally						
119	1" NPT Tee with Side Outlet	107895-01						
120	1" x 1/4" NPT Hex Reducing Bushing	Obtain locally						
121	Temperature & Pressure Gauge			105894-01				
122	1" x 3/4" NPT Hex Reducing Bushing			Obtain locally				
123	3/4" NPT X 4" Nipple	Obtain locally						
124	3/4" NPT 90° Elbow	Obtain locally						
125	3/4" NPT X 30" Nipple	Obtain locally						
126	30 psi Relief Valve			81660319				













Kay Na	Description	Part Number							
Key No.	Description	080	100	120	150	180			
130	Low Voltage / Communication		107876-01						
131	High Voltage Harness		105868-01						
132, 133, 135	Trap/Flame, Trap/Ground, Circulator Pigtail (includes wire harness)		105870-01						
134	Ignition Cable Harness			105907-01					
Not shown	LWCO Jumper	105908-01							
Not Shown	Outdoor Temperature Sensor	102946-01							